### THE EFFECT OF LEADERSHIP, **EMPLOYEE** PERFORMANCE, MOTIVATIONA NDINFORMATIONTECHNOLOG YONEMPLOYEEJOB SATISFACTION MODERATED BY AGE OF EMPLOYEES ATDINAS PENANAMAN MODAL DAN

Submission date: 28-Nov-2023 02:16AM (UTC-0600)

YANAN TERPADU 2-2-10-20220327 1.6df (326.78K) Submission ID: 2206 683 73 File name: 1130-Article\_Text-2632

UPINTUKOTABEK

**DOI:** https://doi.org/10.31933/dijms.v3i3.1130

E-ISSN: 2686-522X, P-ISSN: 2686-5211

Received: 28 November 2021, Revised: 17 December 2021, Publish: 25 January 2022



## DIJMS DINASTI INTERNATIONAL JOURNAL OF MANAGEMENT SCIENCE

https://dinastipub.org/DIJMS editor@dinastipub.org 
0811 7401 455 (

THE EFFECT OF LEADERSHIP, EMPLOYEE PERFORMANCE,
MOTIVATION AND INFORMATION TECHNOLOGY ON EMPLOYEE
JOB SATISFACTION MODERATED BY AGE OF EMPLOYEES AT
DINAS PENANAMAN MODAL DAN PELAYANAN TERPADU SATU
PINTU KOTA BEKASI

### Rasnius Pasaribu<sup>1</sup>, Adler Haymans Manurung<sup>2</sup>, Zahara Tussoleha Rony<sup>3</sup>

- 1) Universitas Bhayangkara Jakarta Raya, Indonesia, rasnius@yahoo.com
- <sup>2)</sup> Universitas Bhayangkara Jakarta Raya, Indonesia, adler.manurung@gmail.com
- 3) Universitas Bhayangkara Jakarta Raya, Indonesia, zararony@hotmail.com

Corresponding Author: Rasnius Pasaribu

Abstract: This research aims to measure the effect of leadership, employee performance, motivation and information technology on employee job satisfaction which moderated by the age of employees at Dinas Penanaman Modal Dan Pelayanan Terpadu Satu Pintu Kota Bekasi. This research is a quantitative research where the object used is all employees who work at Dinas Penanaman Modal Dan Pelayanan Terpadu Satu Pintu Kota Bekasi. The number of samples used as many as 209 respondents. The design used is hypothesis testing using the structural equation model (SEM) – Smart PLS version 3.3.3. The results of this study indicate that: (1) Leadership, employee performance and motivation have a direct effect on employee job satisfaction significantly, (2) There is no direct effect of information technology on employee job satisfaction, (3) Leadership and motivation have no effect on employee job satisfaction if moderated by employee age, (4) Motivation and information technology have a significant effect on employee job satisfaction if moderated by employee age.

**Keywords:** Employee Age, Employee Job Satisfaction, Employee Performance, Information Technology, Leadership, Motivation

### INTRODUCTION

As an effort to improve the quality of services to citizens, Government of Bekasi established a Public Service Mall (MPP) at Dinas Penanaman Modal Dan Pelayanan Terpadu Satu Pintu Kota Bekasi (DPMPTSP). One of the objectives of the opening of the MPP is to make it easier for the community to take care of permits. To improve these services, job satisfaction is

Page 593

needed from the employee because if the employee is satisfied at work, he will also give his best to carry out his work.

Several factors that can increase employee job satisfaction in Dinas Penanaman Modal Dan Pelayanan Terpadu Satu Pintu Kota Bekasi (DPMPTSP) such as leadership, motivation, employee performance and information technology in the DPMPTSP Service. So it is hoped that these factors can improve the quality of service to the community in Bekasi City.

Leadership has a significant influence on employee job satisfaction (Kenny, 2019), besides that leadership has a positive impact on job satisfaction (Christi et al, 2020). Furthermore, the effect of good leadership will result in a high level of employee job satisfaction (Ketrianingsih, 2016). Employee performance has a significant relationship to employee job satisfaction (Egenius et al, 2020). The phenomenon that employee performance had a positive effect on employee job satisfaction (Syadiansyah et al, 2020). Improving employee performance can be done by increasing the job satisfaction of the employees themselves (Ramli, 2018).

Motivational factors have a significant relationship to employee job satisfaction (Carvalho et al, 2020). In addition motivation helps influence the level of job satisfaction of employees (Hartono et al, 2021). Motivation has an influence on employee job satisfaction (Rimadias et al, 2016). Another factor to support the creation of employee job satisfaction is the implementation of information technology factors. Information technology has a significant influence on employee job satisfaction (Terek et al, 2018).

Based on the description above, it is necessary to carry out a deeper analysis to prove whether the above factors can support the creation of employee job satisfaction at Dinas Penanaman Modal Dan Pelayanan Terpadu Satu Pintu Kota Bekasi (DPMPTSP) so that later they can provide the best service to the people at Bekasi.

### LITERATURE REVIEW

Job satisfaction as a feeling that supports or does not support an employee related to his work or his condition. A mutually supportive relationship between employees self-needs and job demands will provide harmony in the fulfillment of job satisfaction (Mangkunegara, 2015). Job satisfaction as an employee's attitude towards work related to work situations, cooperation between employees, rewards received at work, and matters relating to physical and psychological factors. The more satisfied the needs of employees in an organization, the more maximal the level of performance and productivity of its employees is so that the achievement of organizational goals is increasingly achieved (Sutrisno, 2016).

Job satisfaction can be measured by a psychological scale composed of job satisfaction factors such as: compensation (remuneration in the form of salaries and other benefits provided by the company to its employees fairly in accordance with the contributions that have been given by employees to the company so that employees and the company feel mutually satisfied), supervision (the leader's ability to guide, direct, support, assess, and communicate with his subordinates so that employees can feel satisfied with their work), the work itself (task that is interesting, challenging, and provides opportunities for employees and becomes the responsibility of employees to the

company that can motivate and make employees feel satisfied at work), coworkers (other employees who work with someone related to the completion of work) (Wexley and Yukl, 1984).

Leadership is about influencing, motivating, and enabling others to contribute towards the effectiveness and success of the organizations of which they are members. Leadership is the process of influencing and supporting others to work enthusiastically towards achieving goals (Wibowo, 2016). Understanding leadership leadership is all activities / activities to influence the willingness of others to achieve common goals. Robert Dubin stated that leadership is the activity of the holder of authority and decision making. Meanwhile, according to Ralph M. Stogdill explained that leadership is a process of influencing group activities in an effort to formulate and achieve goals (Sedarmayanti, 2017).

Leadership has several dimensions in terms of serving the community such as: love (leaders do something good for the right reasons at the right time), humble (the ability to maintain a balance between the abilities possessed and the awareness that what the leader has achieved can occur because of the abilities and contributions of followers, not because of oneself), altruism (the act of helping others sincerely), have a vision (leaders build the vision of the organization through the vision of followers in aggregation), trust (followers believe that working in an organization with a servant leader will lead to achieving the follower's vision), empowering the other party (entrusting power to others, Makes every follower feel important, important in the organization of his work, emphasizes teamwork, values love and equality), serve (service must be the main function of leadership, not based on self-interest but more towards the interests of others) (Sedarmayanti, 2017).

Performance is not a characteristic of a person, such as talent or ability, but an embodiment of talent or ability itself. This opinion shows that performance is an embodiment of ability in the form of real work. Performance in relation to the position is defined as the results achieved related to the function of the position within a certain period of time (Sedarmayanti, 2017). Organizational performance can be influenced by factors, effectiveness and efficiency, authority and responsibility, discipline, and initiative (Mangkunegara, 2015).

There are five indicators for measuring individual employee performance such as: quality (measurement of performance quality is seen from the employee's perception of the quality of the work produced and the perfection of the task on the skills and abilities of employees), quantity (the quantity in question is the amount produced expressed in terms such as the number of units, the number of activity cycles completed), discipline (punctuality is the level of activity completed at the beginning of the stated time, from the point of view of coordinating with the output results and maximizing the time available for other activities), effectiveness (effectiveness is the level of use of organizational resources (manpower, money, technology, and raw materials) that is maximized with the aim of increasing the results of each unit in the use of resources, initiative (initiatives are important to support employee performance in order to achieve organizational targets such as customer satisfaction, which in this case is the community) (Robbin, 2006).

Motivation is defined as a set of energetic forces that originates both within and outside an employee, initiates work-related effort, and determines its direction, intensity, and persistence. Motivation is a critical consideration because effective job performance often requires high levels of

both ability and motivation (Colquitt et al, 2015). Motivation to work is very important for the high and low productivity of the company. Without the motivation of employees to work together for the benefit of the company, the goals that have been set will not be achieved (Sutrisno, 2016).

In carrying out his work, people are influenced by two factors which are needs such as: maintenance factors (salary, physical working conditions, job security, pleasant supervision, various other benefits), motivation factors (these motivational factors are related to personal appreciation that is directly related to work likes a comfortable room, a soft chair, the right placement) (Herzberg, 1966).

Information technology as a technology used to process data, including processing, obtaining, compiling, storing, manipulating data in various ways to produce quality information, namely relevant, accurate and timely information, which used for personal, business, and government purposes and Journals are strategic information for decision making (Jogiyanto, 2008). The definition of information technology is a set of tools that help us work with information and also perform tasks related to information processing (Haag and Keen, 1996).

There are five basic roles of information technology in an organization such as: operational functions, monitoring and control function, planning and decision function, communication function, and interorganizational function (Terry and Leslie, 2009).

Based on the theoretical explanation related to leadership, employee performance, motivation, information technology and employee job satisfaction, the following hypothesis can be drawn:

- H1: There is an effect of leadership on employee job satisfaction in DPMPTSP.
- H2: There is an effect of employee performance on employee job satisfaction in DPMPTSP.
- H3: There is an effect of employee motivation on employee job satisfaction in DPMPTSP.
- H4: There is an effect of information technology on employee job satisfaction in DPMPTSP.
- H5: There is an effect of age in moderating the effect of leadership on employee job satisfaction in DPMPTSP.
- H6: There is an effect of age in moderating the effect of employee performance on employee job satisfaction in DPMPTSP.
- H7: There is an effect of age in moderating the effect of employee motivation on employee job satisfaction in DPMPTSP.
- H8: There is an effect of age in moderating the effect of information technology on employee job satisfaction in DPMPTSP.

### RESEARCH METHODS

This research is a quantitative research where the object used is all employees who work at Dinas Penanaman Modal Dan Pelayanan Terpadu Satu Pintu Kota Bekasi. The number of samples used as many as 209 respondents. The design used is hypothesis testing using the structural equation model (SEM) – Smart PLS version 3.3.3.

### FINDINGS AND DISCUSSION

The variables used in this research: leadership (X1), employee performance (X2), motivation (X3), information technology (X4) and employee job satisfaction (Y) with any questions for each indicator. Research model can be seen at figure 1.

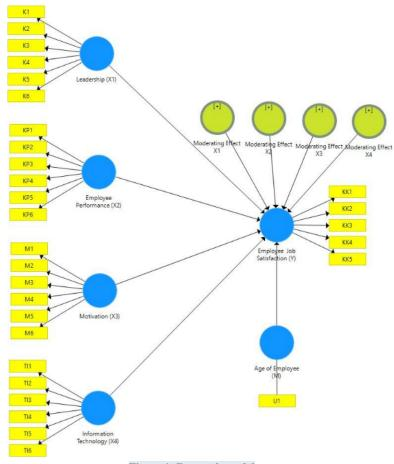


Figure 1. Research model (Source: Smart PLS 3.3.3)

### Validity and Reliability Test

Validity test on the Smart PLS 3.3.3 application is described by the outer loading value. The variable is belong to be valid if the outer loading value is > 0.7 (Hair et al, 2014). The reliability is indicated by the composite reliability value. The variable is belong to reliable if composite reliability value > 0.7 (Hair et al, 2014). Result of validity and reliability test for this research can be seen at figure 2, it shows that all construct are valid and reliable.

Page 597

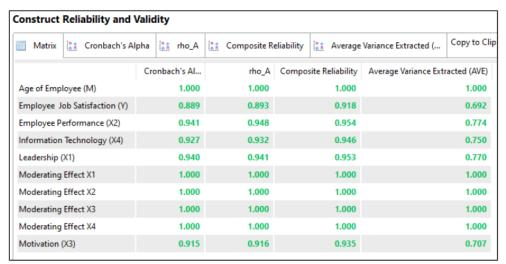


Figure 2. Validity and Reliability Test Result (Source: Smart PLS 3.3.3)

### **Outer Model**

Outer model test describes the relationship between each indicator and its latent variables. Structural model for outer model to predict the feasibility of the indicators. Outer model test consist of discriminant validity test, average variance extracted, and cronbach's alpha.

### 1. Discriminant validity

Discriminant validity aims to describe an indicator that is not represented by other indicators. It is measured by cross loading value. The variable is belong to be valid if the cross loading value > 0.7 and the cross loading value must be greater than other variables (Hair et al, 2016). Discriminant validity test result can be seen at table 1, it show that all variable is valid.

Table 1. Discriminant Validiy (Source: Smart PLS 3.3.3)

	Leadership (X1)	Employee Performance (X2)	Motivation (X3)	Information Technology (X4)	Age of Employee (M)	Employee Job Satisfaction (Y)
K1	0.888	0.723	0.733	0.704	0.047	0.644
К2	0.883	0.701	0.694	0.681	0.047	0.649
К3	0.870	0.710	0.693	0.676	0.038	0.573
K4	0.890	0.723	0.711	0.697	0.048	0.622
К5	0.889	0.739	0.741	0.720	-0.014	0.616
К6	0.843	0.782	0.770	0.760	0.049	0.630
KP1	0.782	0.884	0.740	0.724	0.038	0.617
KP2	0.703	0.840	0.696	0.665	0.040	0.547

Page 598

KP3	0.775	0.935	0.845	0.764	0.038	0.650
KP4	0.631	0.796	0.685	0.683	0.052	0.516
KP5	0.747	0.919	0.885	0.823	0.024	0.670
KP6	0.745	0.897	0.838	0.814	0.018	0.666
M1	0.751	0.873	0.886	0.800	0.006	0.684
M2	0.795	0.845	0.890	0.804	0.026	0.663
М3	0.621	0.665	0.834	0.673	0.107	0.692
M4	0.554	0.463	0.677	0.572	0.055	0.638
M5	0.683	0.804	0.863	0.785	0.059	0.652
M6	0.743	0.831	0.875	0.892	0.010	0.693
TI1	0.654	0.717	0.783	0.861	0.052	0.609
TI2	0.748	0.831	0.857	0.948	-0.027	0.664
TI3	0.704	0.796	0.851	0.927	0.010	0.647
TI4	0.726	0.806	0.826	0.938	-0.039	0.642
TI5	0.774	0.808	0.818	0.905	0.018	0.676
TI6	0.531	0.394	0.487	0.551	-0.010	0.570
U1	0.041	0.038	0.052	0.000	1.000	0.006
KK1	0.571	0.515	0.616	0.566	-0.014	0.853
KK2	0.509	0.481	0.576	0.542	-0.013	0.842
KK3	0.535	0.562	0.632	0.577	-0.043	0.861
KK4	0.708	0.730	0.790	0.740	0.050	0.815
KK5	0.588	0.566	0.667	0.604	0.030	0.785

### 2. Average Variance Extracted

Average Variance Extracted aims to evaluate discriminant validity for each construct and latent variable. The variable is belong meet the requirements if the AVE value > 0.5 (Hair et al, 2016). Discriminant validity test result can be seen at figure 2, it show that all variable is valid.

### 3. Cronbach's Aplha

Cronbach's Aplha aims to This test aims to strengthen the results of the composite reliability of a variable. The variable is belong to be eligible if cronbach's alpha value > 0.7 (Hair et al, 2016). Cronbach's Aplha test result can be seen at figure 2, it show that all variable is reliable.

### Inner Model

Inner model aims to predict a relationship between the variables used in this research. Inner model test consist of discrimination coefficient, predictive relevance, effect size criteria.

### 1. Discrimination Coefficient (R<sup>2</sup>)

Discrimination coefficient aims to assess the level of predictions accuracy for endogenous constructs. The value of  $R^2$  can be declared as strong if the value is more than 0.7, as moderate if the value is > 0.5, as weak if the value is > 0.25 (Hair et al, 2016). Discrimination coefficient test result can be seen at table 2, it show that employee job satisfaction has strong prediction accuracy for endogenous constructs.

E-ISSN: 2686-522X, P-ISSN: 2686-5211

Page 599

Table 2. Discriminant Coefficient (Source: Smart PLS 3.3.3)

Variabel	$R^2$	Kesimpulan
Employee Job Satisfaction	0.661	Keakuratan moderat

### 2. Predictive Relevance (Q<sup>2</sup>)

Predictive relevance aims to measure how well the resulting observations value. The observation is belong to relevance if the value of Q2 > 0 (Hair et al, 2016). Predictive relevance test result as below:

-  $Q^2$  Repurchase Intention = 0.437

### 3. Effect Size Criteria (f<sup>2</sup>)

Effect size criteria aims to measure the relative impact of an independent variable that affects to dependent variable. The value of  $f^2$  can be declared as strong if the value is more than 0.35, as moderate if the value is > 0.15, as weak if the value is > 0.02 (Hair et al, 2016). Effect size criteria test result can be seen at figure 3, it show that (a). motivation has a strong affect to employee job satisfaction (b). leadership, employee performance and information technology has a weak affect to employee job satisfaction.

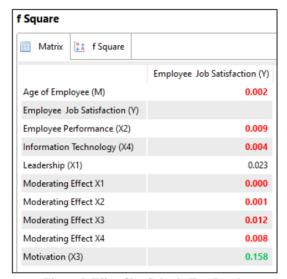


Figure 3. Effect Size Criteria Test Result (Source: Smart PLS 3.3.3)

### Hypothesis Testing Result

Hypothesis testing is done by analyzing the bootstrapping on the Smart PLS 3.3.3 program. To assess the relationship between variables can be defined by Tstatistic or p-Value. The variable can be declared to have a significant effect on other variables if it has a T-statistic greater than T-table or p-Value is lower than 0.5 (Manurung and Budiastuti, 2019). T-tabel for this research is 1.286 (research model: one tailed, 209 sample, and 6 variabel).

Research result can be seen at figure 4. It can be conclude that (a). Leadership has a significant effect to employee job satisfaction, (b). Employee performance has a significant effect to employee job satisfaction, (c). Motivation has a significant effect to employee job satisfaction, (d). Information technology has no effect to employee job satisfaction, (d) Age of employee weakens the relationship between leadership and employee job satisfaction so that leadership has no effect to employee job satisfaction, (e). Age of employee weakens the relationship between employee performance and employee job satisfaction so that employee performance has no effect to employee job satisfaction, (f). Age of employee weakens the relationship between motivation and employee job satisfaction, but motivation still has significant effect to employee job satisfaction, (g). Age of employee strengthens the relationship between information technology and employee job satisfaction so that information technology has a significant effect to employee job satisfaction.

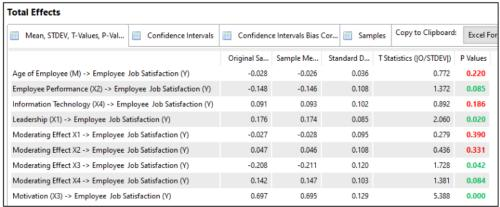


Figure 4. Direct Effect Result (Source: Smart PLS 3.3.3)

### **CONCLUSION**

From the research that has been done related to the relationship of independent variables (leadership, employee performance, motivation and information technology) to employee job satisfaction which is modulated by the age of employees at the Dinas Penanaman Modal Dan Pelayanan Terpadu Satu Pintu Kota Bekasi in order to improve services to the community in the City Bekasi, the following conclusions can be drawn:

Available Online: https://dinastipub.org/DIJMS Page 600

- 15
- 1. There is a direct effect of leadership on employee job satisfaction significantly.
- 2. There is a direct effect of employee performance on employee job satisfaction significantly.
- 3. There is a direct effect of motivation on employee job satisfaction significantly.
- 4. There is no direct effect of information technology on employee job satisfaction.
- 5. There is no effect of leadership which moderate by age of employee to employee job satisfaction. Age of employee weakens the relationship between leadership and employee job satisfaction.
- There is no effect of employee performance which moderate by age of employee to employee job satisfaction. Age of employee weakens the relationship between employee performance and employee job satisfaction.
- 7. There is effect of motivation which moderate by age of employee to employee job satisfaction. Age of employee weakens the relationship between motivation and employee job satisfaction but still has an effect.
- 8. There is effect of information technology which moderate by age of employee to employee job satisfaction. Age of employee strengthens the relationship between information technology and employee job satisfaction.

This research shows that the age of the employee cannot moderate all the independent variables well on the dependent variable. So it is suggested for further research to replace other moderating variables that can improve the relationship between leadership, employee performance, motivation and information technology on employee job satisfaction.

### BIBLIOGRAPHY

- Carvalho, et al. 2020. Motivation on Job Satisfaction and Employee Performance. International Research Journal of Management, IT & Social Sciences Vol. 7 No. 5, September 2020, pages: 13-23.
- Christi, et al. 2020. Impact of Transactional Leadership Style on Employee Job Satisfaction. TAZKIYA (Journal of Psychology) Vo. 8 No.1. 2020.
- Colquitt, J. A. et al. 2015. Organizational Behavior: Improving Performance and Commitment in the Workplace 4th edition. New York, McGraw-Hill Education.
- Egenius, et al. 2018. The Effect of Job Satisfaction on Employee Performance Through Loyalty at Credit Union (CU) Corporation of East Kutai District, East Kalimantan. International Journal of Multicultural and Multireligious Understanding Volume 7, Issue 10 October, 2020 Pages: 480-489.
- Haag and Keen, 1996. Information Technology: Tomorrow's Advantage Today, Mcgraw-Hill College.
- Hair, J. F. 2014. A Primer On Plartial Least Square Structural Equation. Modeling PLS-SEM. SAGE Publication Inc.

- Hatono, et al. 2021. The Effect of Compensation and Motivation on Employee Performance with Job Satisfaction as Intervening Variables at Hotel XYZ, in Jakarta. Majalah Ilmiah Bijak Vol. 18, No.1, Maret 2021, pp. 153 166.
- Herzberg F. 1966. The Motivation to Work. New York, John Willey and Sons, Inc.
- Jogiyanto, H.M. 2008. Sistem Teknologi Informasi. Yogyakarta, Andi.
  - Kenny, R. 2019. Job Satisfaction As a Mediation of Transformational Leadership Style on Employee Performance in The Food Industry in Malang City. International Journal of Economics, Business and Accounting Research (IJEBAR) Vol-3, Issue-2, 2019 (IJEBAR).
- Kertiriasih, et al. 2018. The Effect of Leadership Style to Job Satisfaction, Employee Engagement and Employee Performance (Study at PT. Interbat, Bali, Nusra, and Ambon). International Journal of Contemporary Research and Review March, 2018, Volume 09, Issue 03.
- Mangkunegara, A.P. 2015. Manajemen Sumber Daya Manusia Perusahaan. Bandung, Remaja Rosdakarya.
- Manurung, A.H., and Budiastuti, D. 2019. Metode Riset Akuntansi, Investasi Keuangan dan Manajemen. Jakarta, PT. Adler Manurung Press.
- Ramli. 2018. Compensation, Job Satisfaction And Employee Performance In Health Services. Business and Entrepreneurial Review Vol.18, No.2, Page 177 -186.
- Rimadias, et al. 2016. The Role of Work Motivation and Job Satisfaction in Creating Employee Performance (Study on Permanent Lecturers of STIE Indonesia Banking School). Jurnal Ilmu Manajemen & Ekonomika Vol. 9, No. 1, Desember 2016.
- Robbins, P.S. 2006. Perilaku Organisasi. Edisi Sepuluh. Diterjemahkan oleh: Drs. Benyamin Molan. Jakarta, Erlangga.
- Sedarmayanti. 2017. Manajemen Sumber Daya Manusia (Reformasi Birokrasi dan Manajemen Pegawai Negeri Sipil). Bandung, Refika Aditama.
- Sutrisno, E. 2016. Manajemen Sumber Daya Manusia. Jakarta, Kencana Prenada Media Group. Syardiansah, et al. 2020. The Effect of Job Satisfaction and Organizational Culture on Employee Performance of the Royal Hotel in East Aceh District. Budapest International Research and Critics Institute-Journal (BIRCI-Journal) Volume 3, No 2, May 2020, Page: 849-857.
- Terek, et al. 2018. The Influence of Information Technology on Job Satisfaction and Organizational Commitment. Dynamic Relationships Management. Journal, Vol. 7, No. 2, November 2018.
- Terry, G.R., and Leslie, W.R. 2009. Dasar-Dasar Manajemen (G.A. Ticoalu, Penerjemah). Jakarta, Bumi Aksara.
- Wibowo. 2016. Manajemen Kinerja Edsi Kelima. Jakarta, Rajawali Pers.
- Wulanyani, N.M.S., and Auliani, R. 2017. Faktor-Faktor Kepuasan Kerja Pada Karyawan Perusahaan Perjalanan Wisata di Denpasar. Jurnal Psikologi Udayana, 2017, Vol 4, No.2, Hal 426-434.

# THE EFFECT OF LEADERSHIP, EMPLOYEE PERFORMANCE, MOTIVATIONANDINFORMATIONTECHNOLO... SATISFACTION MODERATED BY AGE OF EMPLOYEES ATDINAS PENANAMAN MODAL DAN PELAYANAN TERPADU SATUPINTUKOTABEK

SATUPINTUKOTABEK				
ORIGINALITY REPORT				
1 SIMIL	8% 7% 10% ARITY INDEX INTERNET SOURCES PUBLICATIONS STUDENT PAR	PERS		
PRIMAR	RY SOURCES			
1	Submitted to CVC Nigeria Consortium  Student Paper	1%		
2	Submitted to National Institute of Public Administration  Student Paper	1 %		
3	Submitted to The Robert Gordon University  Student Paper	1%		
4	Submitted to Gulf University Student Paper	1 %		
5	www.studymode.com Internet Source	1 %		
6	jurnal.itsm.ac.id Internet Source	1 %		
7	jurnal.ahmar.id Internet Source	1%		

8	repository.unwira.ac.id Internet Source	1 %
9	Submitted to National Economics University Student Paper	1%
10	Submitted to Ghana Technology University College Student Paper	1 %
11	Submitted to Queensland University of Technology Student Paper	1 %
12	R. A. Ojelabi, O. O. Oyeyipo, A. O. Afolabi, I. O. Omuh. "Evaluating barriers inhibiting investors participation in Public-Private Partnership project bidding process using structural equation model", International Journal of Construction Management, 2020 Publication	1%
13	Submitted to UNITEC Institute of Technology  Student Paper	1%
14	idoc.pub Internet Source	1%
15	journal.unj.ac.id Internet Source	1%
16	www.ijcaonline.org Internet Source	1%
	<ul><li>9</li><li>10</li><li>11</li><li>12</li><li>13</li><li>14</li><li>15</li></ul>	Submitted to National Economics University Student Paper  Submitted to Ghana Technology University College Student Paper  Submitted to Queensland University of Technology Student Paper  R. A. Ojelabi, O. O. Oyeyipo, A. O. Afolabi, I. O. Omuh. "Evaluating barriers inhibiting investors participation in Public-Private Partnership project bidding process using structural equation model", International Journal of Construction Management, 2020 Publication  Submitted to UNITEC Institute of Technology Student Paper  idoc.pub Internet Source  journal.unj.ac.id Internet Source  www.ijcaonline.org

17	Submitted to Univerza v Ljubljani Student Paper	1 %
18	Submitted to British University In Dubai Student Paper	<1%
19	Submitted to Universitas Borobudur Student Paper	<1%
20	Submitted to Solihull College, West Midlands Student Paper	<1%
21	redfame.com Internet Source	<1%
22	Submitted to Republic of the Maldives  Student Paper	<1%
23	Submitted to Universiti Putra Malaysia Student Paper	<1%
24	pkb.mypolycc.edu.my Internet Source	<1%
25	Submitted to Universitas Prof. Dr. Moestopo (Beragama) Student Paper	<1%
26	Abdul Aziz, Pudji Muljono, Irsal Las, Retno Sri Hartati Mulyandari, Yayan Apriyana. "Communication model in the implementation of integrated cropping calendar information system in North Sumatra", E3S Web of Conferences, 2021	<1%

27	Christian Bøtcher Jacobsen, Lotte Bøgh Andersen. "Leading public service organizations: how to obtain high employee self-efficacy and organizational performance", Public Management Review, 2016 Publication	<1%
28	Eri Bukhari, Aldo Mulyadi. "Analisis Laporan Keuangan PT. Mayora Indah", Jurnal Kajian Ilmiah, 2019 Publication	<1%
29	Ton Duc Thang University Publication	<1%
30	Kim Hua Tan, Mohd Helmi Ali, Zafir Mohd Makhbul, Azman Ismail. "The impact of external integration on halal food integrity", Supply Chain Management: An International Journal, 2017	<1%
31	ejournal.unsrat.ac.id Internet Source	<1%
32	sajip.co.za Internet Source	<1%
33	Adji Candra Kurniawan, Ismi Nur Octaviani Harsono, Nanda Ruswandi. "Determination of Warehouse Performance Measurement Indicators at PT Pos Logistik Indonesia with	<1%

### The Balanced Scorecard Method", Majalah Ilmiah Bijak, 2023

Publication

34	www.mdpi.com Internet Source	<1%
35	Michelle Koesoema, Fanny Septina. "The influence of shared leadership on team performance with team personality composition as a moderating variable in student business project at Ciputra University Surabaya", Inovbiz: Jurnal Inovasi Bisnis, 2021	<1%
36	Sajim.co.za Internet Source	<1%
37	unipub.lib.uni-corvinus.hu Internet Source	<1%
38	Submitted to Franklin University  Student Paper	<1%
39	cdn.manaraa.com Internet Source	<1%
40	www.scitepress.org Internet Source	<1%
41	Chiu, Su-Fen, and Hsiao-Lan Chen. "RELATIONSHIP BETWEEN JOB CHARACTERISTICS AND ORGANIZATIONAL CITIZENSHIP BEHAVIOR: THE MEDIATIONAL	<1%

## ROLE OF JOB SATISFACTION", Social Behavior and Personality An International Journal, 2005.

Publication

Exclude quotes Off
Exclude bibliography Off

Exclude matches

Off

# THE EFFECT OF LEADERSHIP, EMPLOYEE PERFORMANCE, MOTIVATIONANDINFORMATIONTECHNOLOGY SATISFACTION MODERATED BY AGE OF EMPLOYEES ATDINAS PENANAMAN MODAL DAN PELAYANAN TERPADU SATUPINTUKOTABEK

GRADEMARK REPORT	
FINAL GRADE	GENERAL COMMENTS
/0	
PAGE 1	
PAGE 2	
PAGE 3	
PAGE 4	
PAGE 5	
PAGE 6	
PAGE 7	
PAGE 8	
PAGE 9	
PAGE 10	
PAGE 11	